
Get ready for the fourth and final adventure in the action-packed Taylor & Rose series!




8th July 2021





This passport belongs to



It's time to travel the world one final time with Sophie and Lil, but first they need your help!

Solve the clues, complete the activity sheet for each city, and earn a stamp in your passport along the way.

Once you have completed the activity sheet you can stick the stamp into your passport and head to the next city!



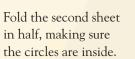
MAKING THE PASSPORT

The easiest way to make the passport is to print the two pages using the double-sided option on your printer but if you can't do this, here's an easy alternative:

Print out both A4 sheets of paper



Fold the cover in half along the dashed line, ensuring front is facing out.



Using double-sided tapes of glue, attach the inside to the outside along the fold line on the back. It's now ready to use on your travels



