

## HOST YOUR OWN BIG BARRY LOSER BASH

Hi Loserfans!

### Barry Loser is 10!


It's been 10 years since the first Barry Loser adventure was published and now there's a brand-new series of full colour graphic novels coming, starting with Barry Loser: Total Winner. "9

We think that's a good enough reason for a keel celebration of Barry and his loser friends, so this pack contains everything you need to throw your own Big Barry Loser Bash!

Hello, I'm Barry Loser.

### About The Book

The bestselling, awardwinning Barry Loser series is ten years old and Barry, Bunky, Nancy and the gang are off on a series of new adventures in full colour graphic novel format and with 'how to draw' sections to help you make your own comic books!



In the first book, Barry has had enough of being a loser and wants to prove he's a Total Winner, but when his parents ban him from gaming he has to think outside of the box...Barry also has a new cat called French Fries the keelest cat ever, amen.





## BECOME BARRY LOSER and the Keel Gang!





thread some string through them.



# BECOME BARRY LOSER and the Keel Gang!





Ask an adult to help when using scissors


You could tape the masks to sticks or punch holes in the sides and thread some string through them.





# BECOME BARRY LOSER and the Keel Gang!





You could tape the masks to sticks or punch holes in the sides and thread some string through them.


Ask an adult to help when using scissors





# BECOME BARRY LOSER and the Keel Gang!





You could tape the masks to sticks or punch holes in the sides and thread some string through them.





## BARY LOSER bookmarks


Make your very own keel bookmark Follow the instructions below.




### Instructions


- 1. Print out this page on thick paper or thin card.
- 2. Asking an adult for help, cut around the dotted lines.
- 3. Fold bookmark in half lengthways.
- 4. Using glue or double-sided tape, stick together. Let the glue dry, and hey presto one keel bookmark ready to get to work.


Ask an adult to help when using scissors
















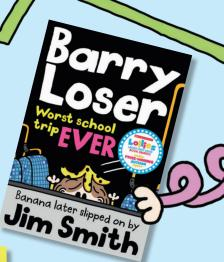


























### Decorate Your Bash


Cut out these amazekeel decorations for your Barry Loser Birthday Bash.

You could put them on the walls, tape them onto sticks to put around the room or scatter them on tables.



Ask an adult to help when using scissors
















## BARRY's Bunting


Make your own keel bunting to decorate your room.

### Instructions

Ask an adult to help when using scissors

1. Cut along the dashed lines around the triangles.

2. Get some string and attach the triangles along it at intervals, and then string up the bunting.





## BARRY's Bunting



Make your own keel bunting to decorate your room.

### Instructions

- 1. Cut along the dashed lines around the triangles.
- 2. Get some string and attach the triangles along it at intervals, and then string up the bunting.






# Star In Your Own BARRY LOSER ADVENTURE

It's time to be as keel as Barry and his friends!

Imagine what your own Barry Loser adventure might be and

create your own book cover.



What will your story be called?



What will you look like drawn by Jim Smith?

What funny words will you be saying?



Winner of the Roald Dahl Funny Prize

